# TRAXALL Multi-source Magnetic Pipeline Pig Location and Tracking System Models 770 & 720 BULKHEAD TO CLIENT DEVICE CABLE **INSTALLATION AND USER GUIDE**





1801 North Juniper Avenue Broken Arrow, Oklahoma 74012 U.S.A. +1 (918) 258-6068 worldwide

www.pigging.com support@pigging.com



CE O PIGGING PRODUCTS & SERVICES ASSOCIATION member



Information in this document is subject to change without notice and applies only to the version of software, hardware, or firmware described on the title page.

The software, hardware, and firmware described in this document are designed, manufactured, and written by CDI. The software and firmware copyright © 2014 CDI with all rights reserved.

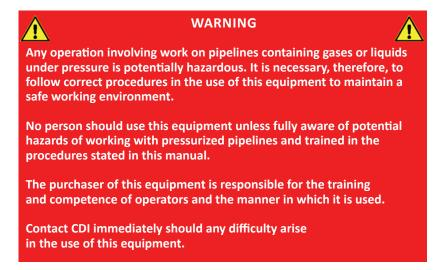
This document © 2015 CDI. All rights reserved. Document Number 89-09-0048-00 Manual Revision 27 Oct 2015

TRAXALL, TRAXALL Remote Control, FieldLink, and Configurator products are covered under United States Patents. The TRAXALL family of transmitters is covered under United States Patent No. 9172406.

Microsoft and Windows are U.S. registered trademarks of Microsoft Corporation.

Google Earth is a service of Google Inc.

Adobe, the Adobe logo, Acrobat, and Reader are either registered trademarks or trademarks of Adobe Systems Incorporated in the United States and/or other countries.



# CONTENTS

ABOUT THIS USER GUIDE Conventions used in this publication	
OVERVIEW Features and Capabilities	
USING YOUR DEVICE CABLE Connection Programming TRAXALL Relays	6
SPECIFICATIONS & WIRING	
WARRANTY	10
ABOUT CDI	



# **ABOUT THIS USER GUIDE**

# Conventions used in this publication

 $\blacktriangle \lor \lor \lor \lor$  and  $\leftarrow \lor$  indicate you are to press Up, Down, Right, Left, or Enter on the TRAXALL keypad:

Menu options will appear in this guide exactly as displayed.

Gray arrows indicate menu sequence, progression, or transition:

System Menu

**DORMALY OPEN** 

TIME OFF: 1

CYCLES: 6

RESET

NORMALY CLOSED





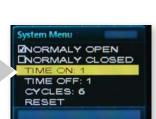




INORMALY OPEN

TIME OFF: 1 CYCLES: 6 RESET

System Menu



# **OVERVIEW**

## **Features and Capabilities**

The TRAXALL Bulkhead-to-Client Device Cable is manufactured by CDI and provided for connection of a user-provided device to the TRAXALL 720 or 770 Programmable Relay Port.

Typical devices include lights, horns and other audial/visual equipment used where an unmanned passage annunciation must be monitored.

\* See pg. 9 for Relay Port specifications. See your *TRAXALL 720/770 User Guide* (CDI Publication 89–09–0031–00) for setup and operation of your TRAXALL 720/770.

### **USING YOUR DEVICE CABLE**

Connection

**OPEN** Relay Port dust cap.



**SLIDE** outer shell back.





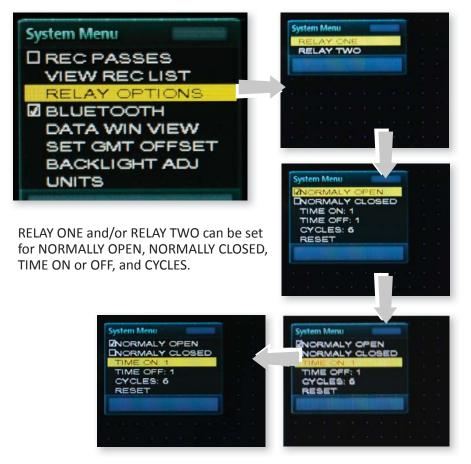
**INSERT** onto port. Take care not to bend or break pins.



# Programming TRAXALL Relays

#### **Relay Options**

Set up and program the two RELAYS for various pulse train behavior. The relay contacts can be used for passage annunciation (lights, horns, etc.), a very useful feature where an unmanned passage must be monitored.



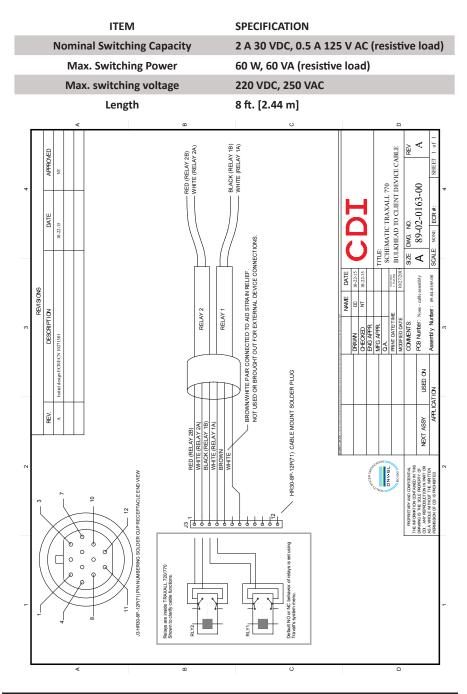
Relay dwell times are in seconds. Values are displayed in red until confirmed by  $\leftarrow$  , at which point values are shown in black.

# Relay Options (cont.)

Set CYCLES for desired number of relay repetitions.



RESET deactivates a triggered relay. (It does not change relay settings.)



#### Warranty

All equipment sold by Control Devices, Incorporated (CDI) is warranted for a period of one (1) year from the date of shipment to Purchaser, providing the instrument or equipment has not been modified, abused, or used for purposes which it was not designed for.

Batteries, probes, leads, magnets, and other consumables subject to wear are not covered by this warranty. CDI will repair or replace faulty equipment during the warranty period when the cause is a defect arising from faulty design, materials or workmanship.

## Making a Warranty Claim

Equipment being considered for warranty repair, or a representative sample thereof, must be returned to CDI at the Purchaser's expense. The equipment must be accompanied by the Purchaser's written order\* describing the defect(s) and authorizing CDI to invoice the Purchaser for any charges not covered by the warranty.

Upon receipt of the equipment and Purchase Order, CDI will examine the equipment and make a determination of the nature and cause of the defect. If the defect is not covered by the warranty, CDI will quote to Purchaser the cost for replacement or repair equipment, and will not proceed until Purchaser delivers a written acceptance of the quotation.

During the one year warranty, CDI will bear the cost to return units repaired under the warranty back to the Purchaser's domestic premises. CDI will return units to foreign countries at Purchaser's expense.

\* Contact CDI at 1–800–580–4234, ext 143 for CDI RMA Form FM–03–0089

# **Care and Maintenance**

Equipment designed by CDI is protected against the environment in which it is intended to operate. Much of the equipment is designed for prolonged use in the field without any special maintenance other than routine battery replacements. It is the Purchaser's responsibility to insure that proper precautions are taken during installation and operation so that weather seals are in place, routine maintenance occurs, etc. Failure to perform these operations nullifies this warranty.

CDI equipment should only be operated by qualified personnel who are familiar with any and all manuals and procedures for said equipment's operation.

## Service and Repairs

Cost for repairs not covered by the warranty or carried out after the warranty period has expired will be charged at the current hourly or set service rate, plus the cost of materials, upon approval by Purchaser.

Equipment for repair must be sent at the Purchaser's expense and be accompanied by the Purchaser's written order describing the defect and authorizing CDI to invoice the Purchaser for labor, materials and return delivery cost.

No service or repair will be undertaken until an approved written order is received from the Purchaser.

Operating equipment while in a damaged condition nullifies this warranty.

# ABOUT CDI

CDI is a family-owned and operated business located in Broken Arrow, Oklahoma, just 12 miles from downtown Tulsa. Incorporated in 1982, CDI has proudly been manufacturing products in the United States for more than 32 years. CDI currently employs 45 people in the areas of electronics and mechanical design, software and firmware programming, electronics manufacture, machining, and more.

All CDI products are designed and built completely in-house utilizing an onpremises machine shop boasting six fully-automated CNC machines as well as full-time electronics

assembly personnel.

